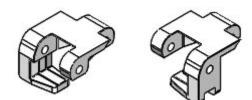
CLOSED TOP CHAIN

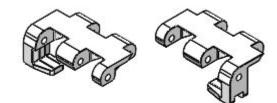
Sometimes you need a conveyor chain with a smooth, closed carrying surface. With no open areas, Closed Top chain adds a measure of safety perfect for operator stations. Closed Top chain has an internal roller which results in extremely low running friction. This means you ahve the option of creating extra long conveyors of 100' or more.

Closed Top conveyors are straight running, but can carry heavier products due to its robust design.

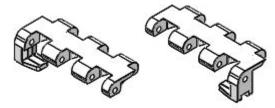
Shown above: DS0069A LH 50 MM MSG



DS0063A-1/3 - RH PLAIN 1/3 DS0067A-1/3 - LH PLAIN 1/3



DS0063A-2/3 RH PLAIN 2/3 DS0067A-2/3 - LH PLAIN 2/3



DS0063A - RH PLAIN DS0067A - LH PLAIN

CHAIN OPTIONS:

- Plain
- Raised Top
- Moving Side Guide
- Pusher Cleat
- Scoop
- Pusher w/ Moving Side Guide
- Scoop w/ Moving Side Guide

PITCH

• 25mm (0.98")

AVAILABLE WIDTH RANGE

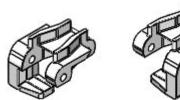
• 95.6mm - 1205.6mm

MATERIAL OPTIONS

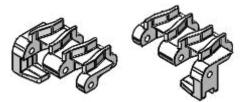
Available in materials resistant to most chemicals and temperatures ranging from -40° to 220° F

USDA APPROVED BISSC CERTIFIED

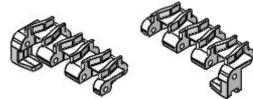
KEY: LH = LEFT HAND • RH = RIGHT HAND • MSG = MOVING SIDE GUIDE • (P) = POLYURETHANE • (S) = SANTOPRENE • (A) = ACETAL



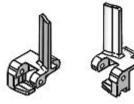
DS0151A-1/3 - LH 6MM RAISED 1/3 DS0152A-2/3 RH 6MM RAISED 1/3



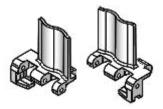
DS0151A-2/3 - LH 6MM RAISED 2/3 DS0152A-2/3 - RH 6MM RAISED 2/3



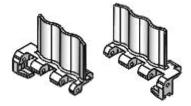
DS0151A - LH 6MM RAISED DS0152A - RH 6MM RAISED



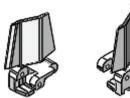
DS0068A-1/3 - LH 50MM PUSHER 1/3 DS0064A-1/3 - RH 50MM PUSHER 1/3



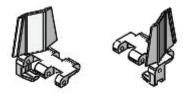
DS0068A-2/3 - LH 50MM PUSHER 2/3 DS0064A-1/3 - RH 50MM PUSHER 2/3



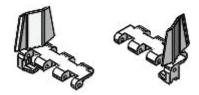
DS0068A - LH 50MM PUSHER DS0064A - RH 50 MM PUSHER



DS0069A-1/3 - LH 50MM MSG 1/3 DS0065A-1/3 - RH 50MM MSG 1/3



DS0069A-2/3 - LH 50MM MSG 2/3 DS0065A-2/3 - RH 50MM MSG 2/3

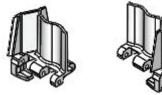


DS0069A - LH 50MM MSG DS0065A - RH 50MM MSG



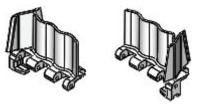


DS0070A-1/3 - LH 50MM PUSHER/MSG 1/3 DS0066A-1/3 - RH 50MM PUSHER/MSG 1/3





DS0070A-2/3 - LH 50MM PUSHER/MSG 2/3 DS0066A-2/3 RH 50MM PUSHER/MSG 2/3



DS0070A - LH 50MM PUSHER/MSG DS0066A - RH 50MM PUSHER/MSG

Span Tech LLC • 1115 Cleveland Avenue • Glasgow, KY 42141 • P (877) 651.9166 • www.spantechconveyors.com

